

Hong Kong - August 2024



**Overview** 

Page 3

Markets | Results Review

**Financial Review** 

Page 5

Financial Indicators | Revenue Breakdown | Balance Sheet | Liquidity Management | Investor Return | Credit Ratings

**Business Development** 

Page 13

Wealth Management | Product Innovation | Corporate Finance | Institutional Services | Regional Collaboration | Sustainable and Green Finance

**Appendix** 

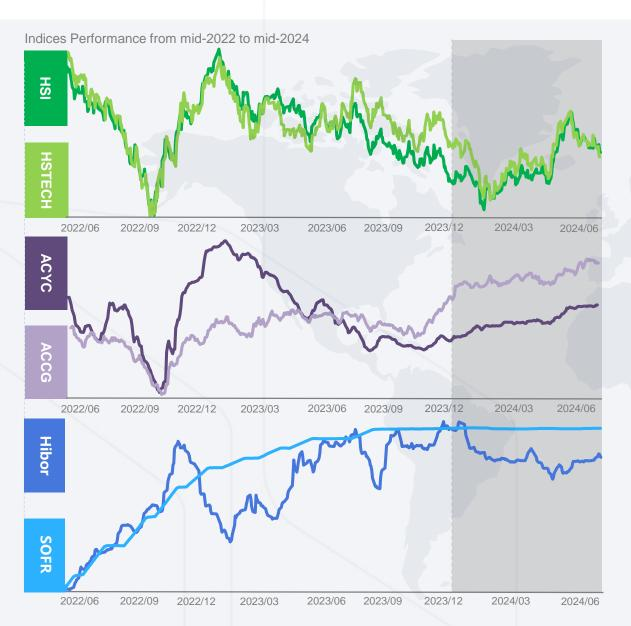
Page 20

Organizational Structure | Milestone | Shareholding Structure | Licenses | Awards



# Markets: Multiple Uncertainties Continuously Affected Hong Kong Capital Market







Continuous impacts from uncertainties Despite recovery, the market still remained subdued





- The issuance of Chinese-issued US Investment and high-yield sectors
  - Dollar bonds recoved to a limited extent diverged



Global interest rates remained high

#### The Revenue (by Income Nature and Business Segment) Achieved an Results Review: Overall Growth, Continuous Cash Dividend Payouts



# Revenue increased by 41% to 2,171 million 2.171 1,543 1,207 (HK\$ million) 1H 2022 1H 2023 1H 2024

# Profit increased by 63% to 195 million



# **Revenue (By Income Nature)**

- ✓ Net Trading and Investment Income increased significantly **by 99% YOY** to HK\$717m, **net** income from financial products increased significantly by 61% to HK\$564m
- ✓ Commission and Fee Income recorded rise, the scale of bond issuance business surged by 170% YOY, resulting in bond underwriting income surged by 122% to HK\$72.42m

# **Revenue (By Segment)**

- ✓ Wealth Management: increased by 9% YOY to HK\$977m, assets under custody increased steadily, commission income from the US stocks increased significantly by 85%
- ✓ Institutional Investor Services: increased significantly by 64% YOY to HK\$863m
- ✓ Investment Management: surged significantly by 509% YOY to HK\$211m

#### **Asset**

Total assets increased by 14% to

HK\$122.50b:

- √ Cash and cash equivalents increased significantly by 63% to HK\$12.07b
- **Financial Assets Held for** Trading and Investment: the balance increased as compared to that as at the end of 2023

### **Cash Dividend**

Interim dividend:

HK\$0.012

Dividend payout ratio:

**59%** 



2024 Interim Results

# **Financial Review**

Financial Indicators | Revenue Breakdown | Balance Sheet | Liquidity Management |

Investor Return | Credit Ratings



# Financial Indicators: Maintained Profitability Since Listing with Steady Development of Businesses



P&L Extracts	1H 2024	1H 2023	Change <sup>1</sup>
Commission and fee income <sup>2</sup>	358,511	341,975	5%
- IPO financing amount of HK stocks (HK\$ billion)	13.2	17.9	-26%
- Average daily turnover of HK stocks (HK\$ billion)	110.4	115.5	-5%
- Bonds issued in Asian (ex-Japan) G3 currencies (HK\$ billion)	88.3	74.5	18%
Interest income <sup>2</sup>	1,095,004	840,078	30%
Net trading and investment income <sup>2</sup>	717,407	361,002	99%
Total revenue	2,143,531	1,565,346	37%
Total costs	1,946,222	1,453,197	34%
Profit attributable to shareholders	194,937	119,420	63%
- EPS (HK cents/Diluted)	2.04	1.25	63%
- Total DPS (HK cents)	1.2		20%

B/S Extracts	30 June 2024	31 December 2023	Change <sup>1</sup>
Total assets (HK\$ billion)	122.5	107.5	14%
- Financial products held on behalf of clients (HK\$ billion)	46.2	48.5	-5%
- Financial assets (HK\$ billion)	32.0	20.0	60%
Total liabilities (HK\$ billion)	107.4	92.6	16%
Equity per ordinary share (HK\$)	1.56	1.55	1%
Nominal leverage ratio <sup>3</sup>	7.35	6.39	15%
Effective leverage ratio (excluding financial products held on behalf of clients)	4.28	3.14	36%

Notes: 1. Rounded; 2. Details shown on page 7; 3. Leverage Ratio Calculation: (Total Assets - Accounts Payable to Clients) / Total Equity; 4. Unless otherwise stated, the number in the table is in thousands of Hong Kong dollars.

# Revenue Breakdown (By Nature): Diversified Development Has Achieved Remarkable Results



#### Commission and Fee

HKD'000	1H 2024	1H 2023	YOY <sup>1</sup>
Brokerage	221,717	225,957	-2%
Corporate finance	89,206	65,814	36%
Consultancy and financial advisory	25,873	18,199	42%
Asset management	8,312	4,111	102%
Financial products (Handling fee)	13,403	27,894	-52%
Total	358,511	341,975	5%

#### Interest

HKD'000	1H 2024	1H 2023	YOY <sup>1</sup>
Loans and financing	226,005	222,164	2%
Banks	693,224	522,452	33%
Market making (Interest)	74,215	29,394	152%
Fixed income securities investment (Interest)	101,560	66,068	54%
Total	1,095,004	840,078	30%

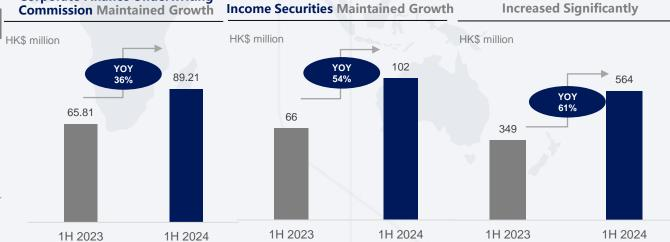
#### Trading and Investments

HKD'000	1H 2024	1H 2023	YOY <sup>1</sup>
Market making (Mark-to-market)	(2,746)	23,474	N/A
Investment in securities (Mark-to-market)	156,182	(11,928)	N/A
Net income from financial products	563,971	349,456	61%
Total	717,407	361,002	99%

**Corporate Finance Underwriting Commission Maintained Growth** 

**Interest Income from Fixed Income Securities Maintained Growth** 

**Net Income from Financial Products** 



#### Dual Driving of Wealth Management and Institutional Finance, Revenue Breakdown (By Segment): Income from Investment Management Business Grew Significantly



### Wealth management: 45%



Wealth management provides comprehensive financial services and solutions to individual investors, small to medium-sized businesses and family offices, including:

- (1) brokerage
- loans and financing (mainly margin business)
- other wealth management services

Revenue amounted to HK\$977m, up 9% YOY

#### Institutional finance: 45%



Divided into two segments, institutional investor and corporate finance, of which:

- (1) institutional investor services provide market making, investments, structured product solutions and other services to corporations, governments and financial institutions, including investments support to the above services
- corporate finance services provide advisory services, placing and underwriting services of debts and equity securities

Revenue amounted to HK\$983m, up 60% YOY

#### **Investment management: 10%**



Investment management provides asset management and fund management services to institutions and individuals, and also includes investment in funds, debts and equity securities Revenue amounted to HK\$211m, up 509% YoY

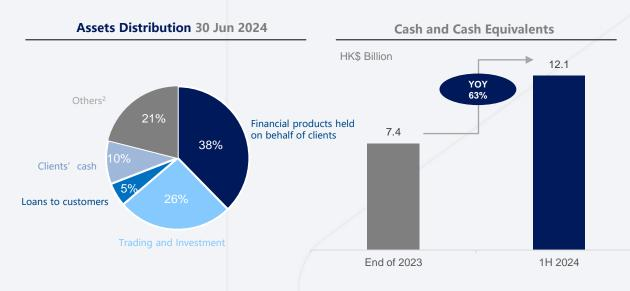
1H 2024	Wealth Management	Institutional Finance		Investment Management
HK\$'000	Wealth management	Institutional investor services	Corporate finance services	Investment management
Commission and fee income	178,213	52,079	119,884	8,335
Interest income	779,641	308,521		6,842
Net trading and investment income	18,668	502,436		196,303
Others	<u>-</u>	-	-	-
Revenue	976,522	863,036	119,884	211,480

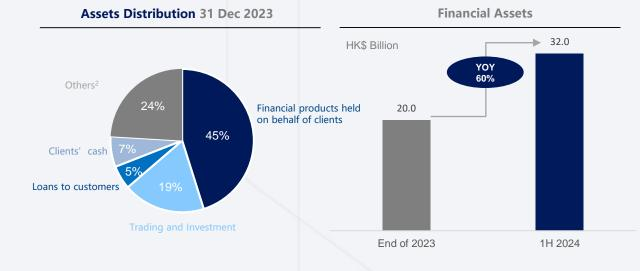


# Balance Sheet: Client Demand Driven, Empowered by Risk Management



HKD'000	30 June 2024	Contribution <sup>1</sup>	31 December 2023	Contribution
Assets				
Loans and advances to customers	6,541,484	5.34%	5,761,594	5.36%
Receivable from reverse repurchase agreement	1,515,895	1.24%	739,579	0.69%
Accounts receivable	8,820,403	7.20%	8,391,475	7.80%
Prepayments, deposits and other receivables	234,262	0.19%	219,685	0.20%
Financial products held on behalf of clients	46,165,746	37.69%	48,535,137	45.13%
Financial assets	31,954,180	26.09%	19,970,416	18.57%
Derivative financial instruments	2,141,097	1.75%	1,935,260	1.80%
Tax recoverable	22,946	0.02%	70,525	0.07%
Client trust bank balances	12,271,450	10.02%	13,750,018	12.79%
Cash and cash equivalents	12,072,825	9.86%	7,407,815	6.89%
Other assets	757,408	0.62%	753,649	0.70%
Total assets	122,497,696	100%	107,535,153	100.00%
Accounts payable	19,566,095	18.21%	18,048,359	19.50%
Other payable and accrued liabilities	522,995	0.49%	663,647	0.72%
Derivative financial instrument	1,804,898	1.68%	1,693,575	1.83%
Interest bearing borrowings	9,370,279	8.72%	9,939,421	10.74%
Debt securities in issue	53,903,679	50.17%	45,763,712	49.44%
- At amortized cost	12,127,897	11.29%	5,953,747	6.43%
- Designated as at fair value through P&L	41,775,782	38.88%	39,809,965	43.00%
Financial liabilities at fair value through P&L	2,788,351	2.60%	2,432,272	2.63%
Obligations under repurchase agreements	19,471,579	18.12%	14,027,595	15.15%
Tax payable	19,139	0.02%	4,574	0.00%
Total liabilities	107,447,015	100%	92,573,155	100.00%
Equity				
Ordinary shareholders' equity	14,931,880	99.21%	14,839,473	99.18%
Other equity instruments and non-controlling interest	118,801	0.79%	122,525	0.82%
Total equity	15,050,681	100.00%	14.961.998	100.00%

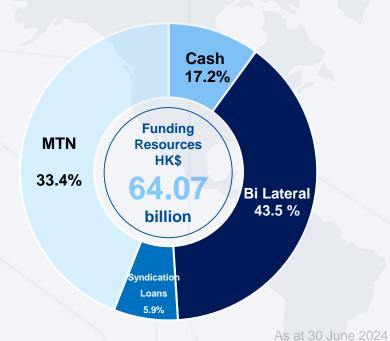




<sup>1.</sup> Rounded; 2.Including cash, accounts receivable and receivable from reverse repurchase agreement, etc.





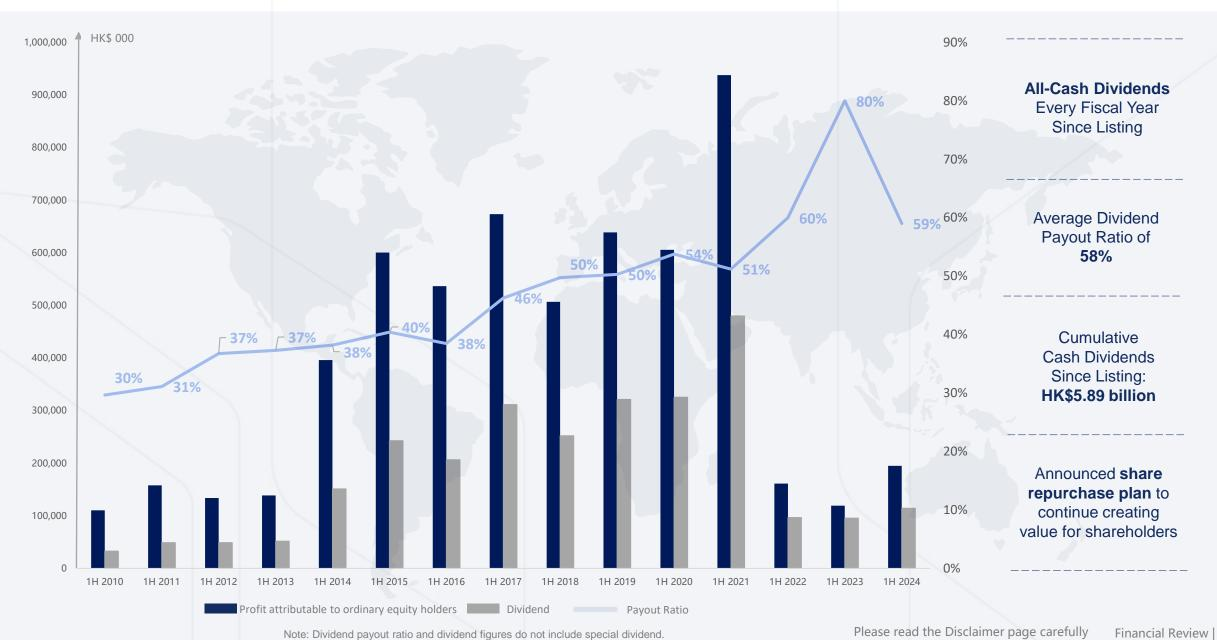


# **Banking Facilities**

HK\$ million	30 June 2024	31 December 2023	Change
Total banking facilities	37,222	33,475	11%
Bank loans utilized	9,346	9,918	-6%
Available outstanding banking facilities	27,876	23,557	18%
Utilization ratio	25%	30%	Reduce by 5 p.p.

#### Adhering to the Investor-oriented Approach, Continuously Distributing All-Investor Return: Cash Dividends Since Listing, and Implementing a Share Repurchase Plan





# Credit Ratings: First Tier Among Chinese Financial Institutions in Hong Kong



#### **Milestones of Credit Ratings**

June 2024: S&P reaffirmed the Company's "BBB+" investment grade rating (long-term issuer rating), with the outlook remaining "stable".

October 2023: Moody's reaffirmed the Company's "Baa2" long-term issuer credit rating with a "Stable" outlook.

August 2023: S&P reaffirmed the Company's "BBB+" investment grade rating (long-term issuer rating), with the outlook remaining "stable".

February 2023: Moody's reaffirmed the Company's "Baa2" long-term issuer credit rating

2022: S&P and Moody's reaffirmed the Company's investment grade credit ratings BBB+ and Baa2, with a "Stable" outlook.

2021: S&P and Moody's reaffirmed the Company's investment grade credit ratings BBB+ and Baa2, with a "Stable" outlook

2020: S&P and Moody's reaffirmed the Company's investment grade credit ratings BBB+ and Baa2, with a "Stable" outlook

July 2019: S&P and Moody's reaffirmed the Company's investment grade credit ratings BBB+ and Baa2, with a "Stable" outlook

June 2017: S&P's rating upgraded to BBB+

April 2017: S&P's included Company in a Positive observation list

February 2017: Moody's raised the long-term issuer rating outlook to Stable

September 2016: Moody's first assigned "Baa2" and Prime-2 short-term issuer rating

August 2016: S&P's first assigned "BBB" long-term and A-2 short term issuer rating

STANDARD & POOR'S RATINGS SERVICES

# Moody's

STANDARD & POOR'S RATINGS SERVICES

Moody's

Moody's



Moody's



Moody's



Moody's

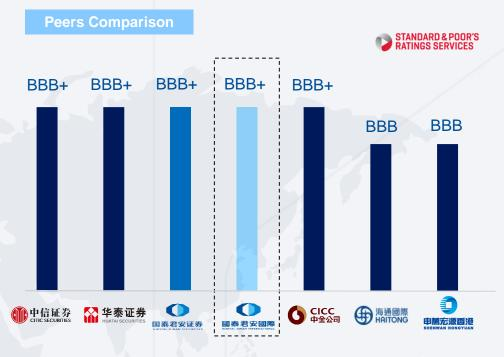


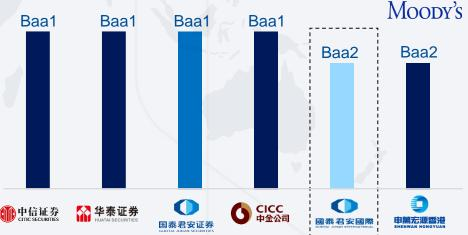
STANDARD & POOR'S RATINGS SERVICES

STANDARD & POOR'S RATINGS SERVICES

MOODY'S

Moody's







2024 Interim Results

# **Business Development**

Wealth Management | Product Innovation | Corporate Finance | Institutional Services |

Regional Collaboration | Sustainable and Green Finance









# **Diversified Products and Services**

### Keeping abreast of market trends to continuously develop diversified products

Hong Kong Dollar/US Dollar Money Market

**AUM Increased Significantly** Widely Recognized by the Market





**Outstanding Performance Returns** Ranking Among the Top in the Market

5.60% Annualized Return of USD Money Market Funds<sup>2</sup>

4.62% Annualized Return of HKD Money Market Funds<sup>2</sup>

OTC Structured Notes and Swaps:

Pioneered the launch of virtual asset spot Exchange Traded Funds (ETFs)-linked structured notes in the Hong Kong market

#### Following market trends to continuously introduce diversified services

#### Cross-boundary Wealth Management Connect Scheme 2.0

· Provide new impetus for the growth of wealth management business. The company is actively preparing and striving to secure the qualification to participate in the first batch.

#### New Capital Investment Entrant Scheme

· Provide investment solutions for the scheme, three funds included in the eligible collective investment schemes of CIES

#### Family Office

• The first Chinese securities company to systematically serve family office clients

# **Digital Intelligent Transformation**

#### One-stop Account Management

Using one account to achieve cross-market trading worldwide, including Hong Kong stocks, US stocks, Shanghai Stock Connect and Shenzhen Stock Connect. Shanghai B shares and Shenzhen B shares. Japanese stocks. Canadian stocks. UK stocks, Singapore stocks, and Australian stocks



#### Trending News

24/7 real-time news alerts, including company news and IPO listings, to help investors seize investment opportunities instantly

The platform offers real-time Hond Kong and US stock index guotes, streaming quotes for individual stocks, Hong Kong Level-2 real-time market data, company profiles, financial report data, historical price charts, and comprehensive technical analysis tools

In-depth Market Data

Covering Hong Kong and US stocks, Shanghai, Shenzhen, and Hong Kong Stock Connect, ETFs, pre-market and after-market trading, ADRs, margin trading, IPO subscription, virtual assets, etc.

Diversified Investment Portfolio

#### Launched the newly upgraded version 1.6.0 of Junhong Global App

- Junhong Global APP continuously being upgraded with new functions
- · Launched new wealth management channel, offering nearly a hundred funds and high-quality bonds to meet customers' diverse investment preferences

Notes: 1. The growth rate of AUM is measured by comparing the AUM at the end of June 2024 to the initial asset management scale; 2. The annualized yield for Class A2 money market funds in 2024.

# Whole-Cycle Corporate Finance: Building an Extensive and Full-Cycle Corporate Finance Services Chain





# **Bond Underwriting Services**

- In the first half of 2024, a total of 113 bond issuance projects were completed, with an issuance scale of approximately HK\$187.7b
- Ranked No. 2 among Chinese securities companies according to DMI offshore bond primary underwriting size in the first half of 2024







Far East Horizon Limited US\$500m bonds

China Great Wall AMC (International) Holdings Co., Ltd. US\$500m bonds

Zhongliang Holdings Group offshore debt restructuring







# Sponsorship, Equity Underwriting, Financial Advisory and Compliance **Advisory Services**

- In the first half of 2024, the Company completed 1 Hong Kong IPO, 7 underwriting and placing projects, and 5 IPO A1 submissions, and continued to provide financial advisory and compliance advisory services to over 20 companies
- The demand for overseas listings from Mainland enterprises is surging, and it is anticipated that the Hong Kong IPO market will gradually regain momentum.







Palasino HK IPO

HK\$2b in new Class B share placement

First placing after listing (August 2024)



Cooperation between Headquarters and **Branch Offices** 

Promoting the integration collaboration and of domestic overseas investment banks, utilizing the advantageous resources in China and the comprehensive financial service advantages overseas

Focusing on new energy, robotic, intelligent driving and other key strengthening marketing and customer services, and actively expanding regional and international business

Focus on Key Areas









SZ-HK Stock Connect **Bond Connect** TRS



#### Various structured notes

Participant Notes Total Return Swaps Leverage Notes **Equity Linked Notes** 

Accumulators/

Decumulators



Leading credit rating as long-term issuer

BBB+ from S&P

Baa2 from Moody's



# **Highly Customized Solutions**

Offer diversified and quality financial solutions to demands from high-net-worth individual, corporate and institutional investors. We are dedicated to assisting clients to make wise decisions amid different market conditions.











# In-depth Knowledge of **Chinese Market**

Experienced in global investment banks, the team focuses on providing investment and financing products to Chinese clients on their goals related to Belt and Road Initiative and global expansion, assisting Chinese corporates and financial institutions to integrate into the global capital market.

# Featured Regional Collaboration: Rooted in Hong Kong, Expanding into Southeast Asia, Serving Global Markets



# **Vietnam Subsidiary**



- The first Chinese securities firm entered Vietnam, offering diversified services
- Total number of new securities accounts opened +107% YoY, international customer accounts opened +74% YoY
- Shares of Vietnam subsidiary included in MSCI Frontier Markets Small Cap Index

# Macau **Subsidiary**



· Established in 2015, driven by both asset management and wealth management

**Singapore** 

**Subsidiary** 

(\*\*\*

- Deeply rooted in professional fields, serving high-net-worth clients in Southeast Asia
- Expand Guotai Junan International's advantageous integrated financial service platform in Greater China to Singapore to form a strong cross-border connection

- Established in 2023
- Leverage the advantages of the Greater Bay Area, focus on serving high-net-worth clients
- Offer global securities trading, wealth management, and various securities products and services permitted by Macau law

# **Headquarters in Hong Kong**

- Diversified integrated financial services platform
- One of the largest wealth management platforms in Hong Kong
  - · Actively expand into the Greater Bay Area
- · Accelerate coverage in Southeast Asia and global markets
  - · Support Chinese enterprises going global
  - Empower overseas institutions to invest in China



# **ESG** Ratings

BBB rating by MSCI ESG, which is in leading position among peers in Hong Kong



S&P ESG Score surpassed nearly 80% of peers globally



Maintaining membership UN Global Compact for three consecutive years as the first Chinese securities company in Hong Kong



GTJA (including its subsidiary GTJAI) became a signatory of PRI



# **Accelerating the Development of Green Financial Service Capabilities**

Total Issuance Scale of the Sustainable Finance Projects Amounted to Nearly HK\$70 Billion

#### **Green Financing**

- · Completed 32 ESG bonds projects, with a total fund raising amount of nearly HKD70b
- Ranked No. 1 in Wind Chinese-issued US Dollar Green Bond Underwriting Size Ranking in terms of green bond underwriting amount



#### **Awards**

Awarded "3A Sustainable Capital Markets Awards" by The Asset.

- · Best Biodiversity-Themed Bond Provincial Government
- Best Sustainable Bond Local Government
- Best Green Bond Financial Institution
- Best Green Bond Free Trade Zone



# Sustainability-Linked Loan and **Green Deposits**

- Signed the first multi-currency sustainabilitylinked loan in the securities industry in Hong Kong and Mainland China
- Signed the Company's first green deposit project to promote economic transformation towards lowcarbon and sustainable development

# **Operational Level Carbon Neutrality for the Second Consecutive Year**



 On the basis of reducing total greenhouse gas emissions for four consecutive years, the Company has successfully offset its carbon emissions in 2023 through carbon credit assets, realizing "carbon neutrality" at the operational level for the second consecutive year

# Outlook: Continuously Enhancing Core Business Capabilities, Forging Integrated Financial Service Platform

**℃** 





## Digital Intelligent Wealth Management

Building a digitized intelligent wealth management platform for high-net-worth individuals and retail clients

# **High-Quality Institutional Services**

Continuously building a "professional, diversified, and comprehensive" institutional client service platform

Maintaining a keen market sense, continuously innovating new products, and expanding investment channels for clients

**Diversified Products Innovation** 

# **Featured Regional Collaboration**

Rooted in Hong Kong, expanding into Southeast Asia, and extending business scope to global markets

# **Full-Cycle Corporate Finance**

Building an extensive and full-cycle corporate finance services chain

#### **Sustainable and Green Finance**

Incorporating ESG factors into every aspect of business operations and management



# **Appendix**

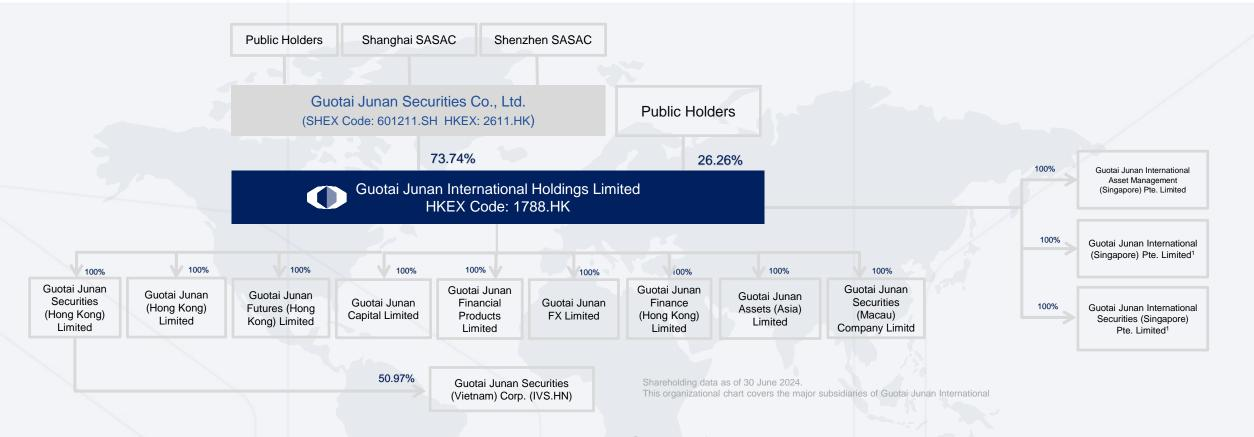
2024 Interim Results

Organizational Structure | Milestone | Shareholding Structure | Licenses | Awards



#### Mature International Business Platform with Leading **Organizational Structure:** Comprehensive Financial Service Capabilities





- The market leader and first mover for internationalization of Chinese Securities Company as well as the first Chinese securities broker listed on the Main Board of The Hong Kong Stock Exchange through IPO
- Based in Hong Kong and has set up subsidiaries in Singapore, Vietnam and Macau to provide comprehensive, diversified and high-quality integrated financial services
- Core businesses include brokerage, corporate finance, asset management, loans and finance, financial products, which cover three dimensions including individual finance (wealth management), institutional finance (institutional investor services and corporate finance services) and investment management

- Assigned "Baa 2" and "BBB+" long term issuer rating from Moody's and S&P respectively, and MSCI ESG BBB rating. At the same time, the Company's S&P Dow Jones Index ESG score leads nearly 80% of peers globally
- The controlling shareholder, Guotai Junan Securities Co., Ltd (Stock Code: 601211.SH; 2611.HK), is the comprehensive financial provider with a long-term, sustainable and overall leading position in the Chinese securities industry
- Guotai Junan Securities ranked among the top three securities firms in China in terms of revenue, net profit attributable to parent company and other core indicators, and maintained international credit ratings of BBB+ by S&P and Baa1 by Moody's, with outlooks of "stable"

# Milestone: Seized the Opportunities and Created Values for Shareholders





#### Phase I Brokerage Established Foundation

- Leading position in online trading for HK and US stock market
- · One single account to trade on global stock market

#### **Phase II Corporate Finance Ranked Top**

- · Competitive in the China offshore US dollar bonds underwriting and market making
- Prudent risk appetite

#### Phase III Risk Management Created Value

- Target on risk adjusted return
- Quality balance sheet with healthy leverage ratio to achieve higher ROE

#### **Phase IV Era of Wealth Management**

- · Wealth management customer custody AUM increased significantly
- · Helps build high-quality balance sheet
- Enhance cross-selling between existing business and wealth management clients

1993 Share capital amount HK\$ 31.98 million

1H 2024 Attributable net assets HK\$15.1 billion







#### Solid strength of controlling shareholder

 The controlling shareholder, Guotai Junan Securities, is the comprehensive financial provider with a long-term, sustainable and overall leading position in the Chinese securities industry

> **Diversified Overseas Investors**



### **Diversified overseas investors**

 Shareholders include many well-known foreign investment institutions from Asia-Pacific, North America and Europe, covering different styles such as value-oriented, hedge and growth

Management **Shareholding** 



#### Share ownership by management to align interests

Management's interests are closely aligned with those of shareholders, strengthening the Company's long-term growth momentum

> Longterm/Pension /Sovereign **Funds**



#### Long-term investment in long-term **funds**

Shareholders include sovereign funds from the Middle East and Norway, as well as U.S. pension funds, which have long held and continue to invest in the Company's shares





#### Investment from southbound funds continues to increase

Mainland investors' investment sentiment continues to rise, with a significant 80% YOY increase in shareholdings as of June 2024

## **Shareholdings of Southbound Funds (Stock Connect)**



# Regulatory Licenses



#### Issued by the Securities and Futures Commission of Hong Kong

- ✓ Type 1 (Dealing in securities) (1 April 2003)
- ✓ Type 2 (Dealing in futures contracts) (1 April 2003)
- ✓ Type 3 (Leveraged foreign exchange trading) (21 October 2010)
- ✓ Type 4 (Advising on securities) (1 April 2003)
- ✓ Type 5 (Advising on futures contracts) (26 November 2010)
- ✓ Type 6 (Advising on corporate finance) (1 April 2003)
- ✓ Type 9 (Asset management) (1 April 2003)

#### Issued by The Stock Exchange of Hong Kong Limited

- ✓ Exchange Trading Right Certificate (3 July 2000)
- ✓ Exchange Participant Certificate (13 August 2001)
- ✓ Market Maker of Stock Options (2 October 2019)
- ✓ Hong Kong Listed Structured Products Issuer (31 October 2019)
- ✓ China Connect Exchange Participant (10 November 2014)
- ✓ HKD-RMB Dual Counter Market Maker (19 June 2023)

#### Issued by Hong Kong Securities Clearing Company Limited

- ✓ Direct Clearing Participantship
- ✓ China Connect Clearing Participants (10 November 2014)

#### Issued by Hong Kong Futures Exchange Limited

Exchange Participant Certificate and Exchange Trading Right Certificate (6 March 2000)

#### Issued by HKFE Clearing Corporation Limited

- ✓ HKCC Participant Certificate (6 March 2000)
- ✓ Futures Commission Merchant (11 April 2022)
- ✓ Product Trading Right in the Options Market (25 April 2022)

#### Issued by Hong Kong Exchanges and Clearing Limited

✓ SPAC Exchange Participant (17 March 2022)

#### **Issued by Insurance Authority**

✓ General and Long Term Business (including related long term insurance membership) (23 September 2019)

#### **Issued by Mandatory Provident Fund Schemes Authority**

✓ Principal Intermediary (20 December 2012)

#### **Issued by China Securities Regulatory Commission**

- ✓ Qualified Foreign Institutional Investors (21 February 2013)
- ✓ Permit for Securities and Futures Operation Business (December 2017)

#### Issued by the Shanghai Headquarters of the People's Bank of China

- "Bond Connect" foreign investor business (2017)
- ✓ China Interbank Bond Market Participant (2021)

#### Issued by the People's Bank of China and the Hong Kong Monetary Authority

- ✓ Northbound Trading Approved Investors (2017)
- ✓ Northbound Swap Connect Overseas Institutional Investors (15 May 2023)
- ✓ Southbound Trading under Bond Connect market makers (22 Sep 2023)

#### **Issued by Monetary Authority of Singapore**

- ✓ License for Capital Market Services (Fund Management) (7 July 2020)
- √ Capital Markets Services License Dealing in Capital Markets Products Securities (13) February 2018)
- √ Capital Markets Services License Dealing in Capital Markets Products Collective Investment Schemes (20 September 2023)
- Exempt Financial Adviser Investment Products: Securities (18 April 2023)
- Exempt Financial Adviser Collective Investment Schemes (16 January 2024)

#### **Issued by State Securities Commission of Vietnam**

- ✓ Securities brokerage & Proprietary trading & Securities investment consultancy & Securities depository services (28 August 2007)
- Securities Underwriting Services (22 November 2021)
- ✓ Public Exchange Traded Fund Distribution Certificate (8 August 2023)

#### Issued by the Monetary and Foreign Exchange Authority of Macao

✓ Obtain license to provide securities trading, wealth management and financing services arising from investment in financial instruments<sup>1</sup> (March 7, 2023)

# Awards: Outstanding Brand Presence



Bond Connect Outstanding Participants 2024: Primary Market Pioneer (Underwriter)

**BOND CONNECT** 

债券通 **BOND CONNECT** 

2024 Professional Financial Institution Service Awards:

Professional Wealth Management Services Award

Hong Kong Commercial Daily

2023 China Financial Market Awards

· Financial Market Chinese Investment Bank Star Award

China Financial Market



Gelonghui Jinge Award

Outstanding Securities Firm in ESG Investment

Gelonghui

**F** 格隆汇

2020 Outstanding Chinese Futures Broker

**HKEX** 



2024 Asset 3A Sustainable Capital Markets Awards:

- · Best Biodiversity-Themed Bond Provincial Government
- · Best Sustainable Bond Local Government
- Best Green Bond Financial Institution
- · Best Green Bond Free Trade Zone
- Best IPO

The Asset



HR Asia:

- · Best Companies to Work For in Asia 2024
- Diversity, Equity & Inclusion Awards

HR ASIA

**HR** Asia

14th Asian Excellence Award:

- · Best Investor Relations Company
- Asia's Best CEO
- Asia's Best CFO
- Sustainable Asia Award

Corporate Governance Asia



# Disclaimer:

This presentation does not constitute an offer or invitation to purchase or subscribe for any securities or financial instruments or the provision of any investment advice, and no part of it shall form the basis of or be relied upon in connection with any contract, commitment or investment decision in relation thereto, nor does this presentation constitute a recommendation regarding the securities or financial instruments of Guotai Junan International Holdings Limited ("GTJAI").

This presentation and subsequent discussions may contain forward-looking statements that involve risks and uncertainties. These statements are generally indicated by the use of forward-looking terminology such as such as "will," "expects," "anticipates," "future," "intends," "plans," "believes," "estimates," "potential," "continue," "ongoing," "targets," "guidance" or may be expressed as being the results of actions that may or are expected to occur in the future. In addition, statements that are not historical facts, including statements about GTJAI's strategies and business plans, GTJAI's beliefs, expectations and guidance regarding the growth of its business and its revenue, the business outlook and quotations from management in this presentation, as well as GTJAI's strategic and operational plans, are or contain forward-looking statements.

Forward-looking statements involve inherent risks and uncertainties. A number of factors could cause actual results to differ materially from those contained in any forward-looking statement, including but not limited to the following: GTJAl's expected revenue growth and ability to maintain or grow its revenue or business; fluctuations in general economic and business conditions globally; uncertainties arising from competition among countries and geopolitical tensions; changes in laws, regulations and regulatory environment that affect GTJAl's business operations; risks associated with the performance of our business partners; privacy and data protection regulations and concerns.

All information provided in this presentation is as of the date of this presentation and are based on assumptions that we believe to be reasonable as of this date, and GTJAI does not undertake any obligation to update any forward-looking statement, except as required under applicable law.





# Thanks

Contact: ir@gtjas.com.hk

# Follow us



Company Website www.gtjai.com



Wechat official account GTJAI1788



Guotai Junan International



gtjai1788



gtjai1788



Guotai Junan International